+/-368,700 SF



I-22 LOGISTICS PARK

8331 FRONTAGE ROAD
OLIVE BRANCH, MS 38654



CONTACT US

PATRICK WALTON, SIOR

Senior Vice President +1 901 260 1830 patrick.walton@cbre.com







CBRE





BUILDING SPECIFICATIONS

Square Footage +/- 368,700 SF

Configuration Front Park - Front Load

Column Spacing $54' \times 50'$

Clear Height 32'

Dock High Doors 57: 9' x 10'

Grade Level Doors 2

Truck Court Depth 185'

Trailer Stalls 71

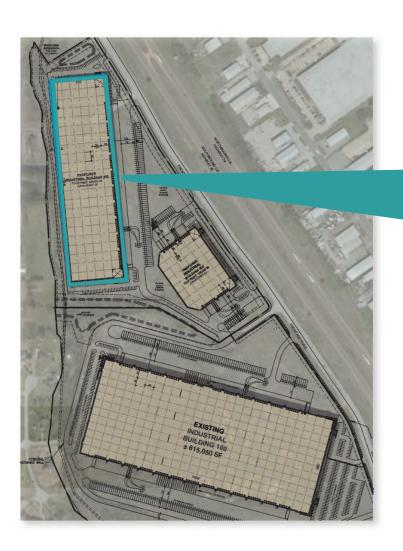
Auto Parking 137

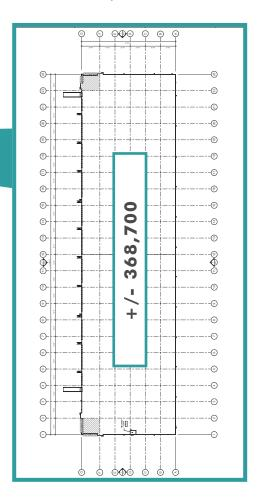
Sprinkler ESFR sprinkler system

AREA SPECIFICATIONS

Located within the highly sought after Olive Branch Industrial submarket, Memphis' most established and sought-after industrial area. I-22 Logistics Park offers state of the art 32' clear. Located in Mississippi, this Class A facility is just minutes away from the best of both states.

- + Located within minutes of BNSF's 185 acre, state -of-the-art intermodal facility
- + Both FedEx and UPS parcel hubs located within 15 minutes of the site
- + All five intermodal rail facilities within 30 miles of the site, with a combined intermodal lift capacity of more than 2.5 million containers
- + An international airport located less than 10 miles from the subject site







PROXIMITY TO







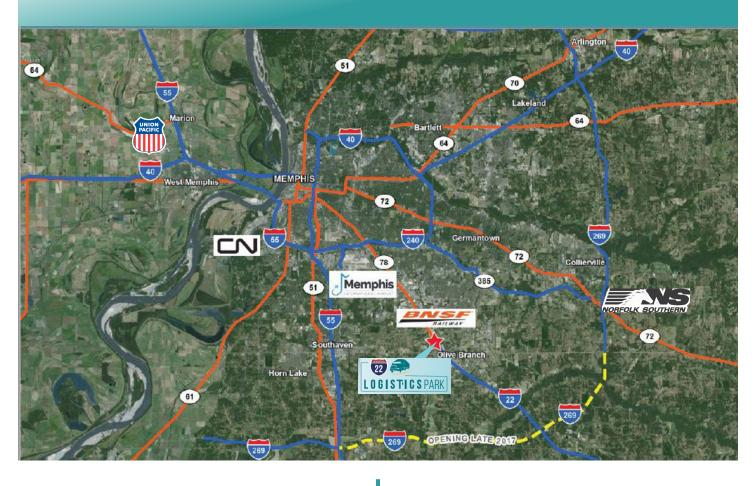






CBRE





DISTANCES



9 Miles | 20 Minutes



14 Miles | 25 Minutes



4 Miles | 11 Minutes



16 Miles | 34 Minutes



12 Miles | 25 Minutes



19 Miles | 28 Minutes



17 Miles | 28 Minutes

WHY MEMPHIS?













CONTACT US:

PATRICK WALTON, SIOR

Senior Vice President +1 901 260 1830 patrick.walton@cbre.com