

107 ELBOW LANE BURLINGTON, NJ 08016

Q2 2021 DELIVERY





SUMMARY

2

BUILDINGS

398,870TOTAL SQUARE FEET

PHASE I

UNDER CONSTRUCTION

107 ELBOW LANE BURLINGTON, NJ ADDRESS

Q2 2021DELIVERY

266,966 SQUARE FEET

36' CLEAR HEIGHT


48 LOADING DOCKS

223

EMPLOYEE SPACES

PHASE 2

131,904 SQUARE FEET



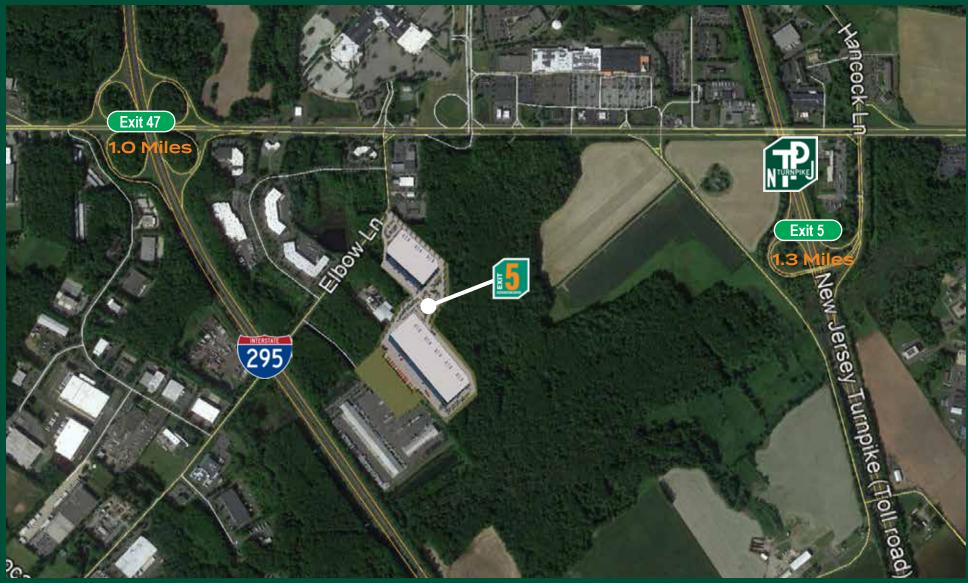




ACREAGE	59.29 acres
BUILDING SIZE	266,966 SF
BUILDING DIMENSIONS	315' deep x 850' wide
OFFICE FINISH	To suit
CAR PARKING	156 (expandable to 223)
TRAILER PARKING	36 (expandable to 61)
LOADING DOCKS	48 docks
DRIVE-IN DOORS	2 drive-in doors

CLEAR HEIGHT	36'
COLUMN SPACING	54' w x 50' d with 60' speed bays
TRUCK COURT	185'
SPRINKLER SYSTEM	ESFR
SLAB THICKNESS	7" slab with reinforcing at speed bays
ROOF	60 mil TPO
LIGHTING	30fc LED





DISTANCE MAP*

*Mileages are approximate

CITIES

Philadelphia, PA New York City, NY Lehigh Valley, PA Baltimore, MD

26 miles 73 miles

84 miles

117 miles

PORTS

Port of Baltimore Port Newark Port of Paulsboro Gloucester City Port 26 miles

122 miles 66 miles 32 miles

BRIDGES

Commodore Barry Bridge Walt Whitman Bridge Delaware Memorial Bridge Ben Franklin Bridge Betsy Ross Bridge

38 miles 25 miles 46 miles 21 miles 20 miles

HIGHWAYS



1.0 miles



1.3 miles



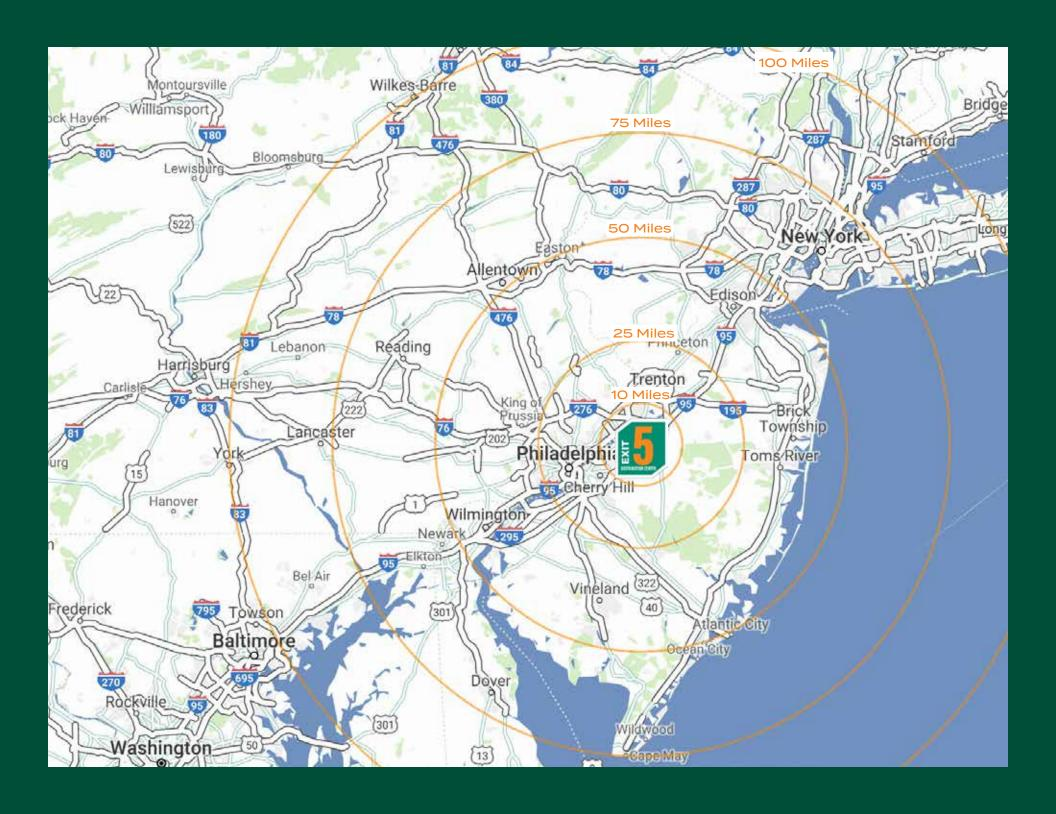




40 miles



276 35 miles





FOR MORE INFORMATION, CONTACT:

DAN MCGOVERN

+1 856 359 9406 dan.mcgovern@cbre.com Licensed Salesperson: NJ Licensed: PA

ANDREW GREEN

+1 610 251 5183 andrew.green@cbre.com Licensed Salesperson: NJ Licensed: PA

PAUL TOUHEY

+1 610 251 5126 paul.touhey@cbre.com Licensed Salesperson: NJ Licensed:PA CBRE, Inc. 1000 Howard Blvd, Suite 104 Mt. Laurel, NJ 08054 T +1 856 359 9500 cbre.com/philadelphiasub |Licensed Real Estate Broker

© 2019 CBRE, Inc. All rights reserved. This information has been obtained from sources believed reliable, but has not been verified for accuracy or completeness. You should conduct a careful, independent investigation of the property and verify all information. Any reliance on this information is solely at your own risk. CBRE and the CBRE logo are service marks of CBRE, Inc. All other marks displayed on this document are the property of their respective owners, and the use of such logos does not imply any affiliation with or endorsement of CBRE. Photos herein are the property of their respective owners. Use of these images without the express written consent of the owner is prohibited.



