CBRE

8331 Frontage Road - B300 Olive Branch, MS 38654





Patrick Walton, SIOR Principal 901 481 7270 patrick.walton@cbre.com









BUILDING SPECIFICATIONS

Square Footage +/- 129,090

Configuration Crossdock

Column Spacing 54' x 50' - Typical

Clear Height 32'

Dock High Doors 24: 9' x 10'

Grade Level Doors 2

Truck Court Depth 185'

Trailer Stalls 22

Auto Parking 51

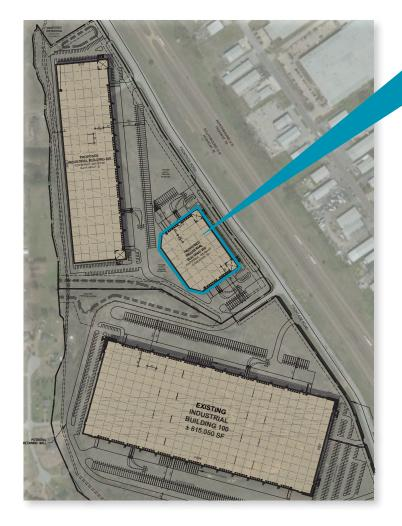
Sprinkler ESFR

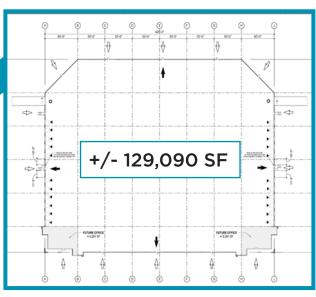
BROKER COMMENTS

I-22 Logistics Park's location overview identified these infrastructure characteristics:

- Located within minutes of BNSF's 185 acre, stateof-the-art intermodal facility
- Both FedEx and UPS parcel hubs located within 15 minutes of the site.
- All five intermodal rail facilities within 30 miles of the site, with a combined intermodal lift capacity of more than 2.5 million containers.
- An international airport located less than 10 miles from I-22 Logistics Park.

Located within the highly sought after Olive Branch Industrial submarket, Memphis' most established industrial area, I-22 Logistics Park offers state of the art 36' clear. The Class A facility is located in Mississippi, just minutes away from the best of both states.

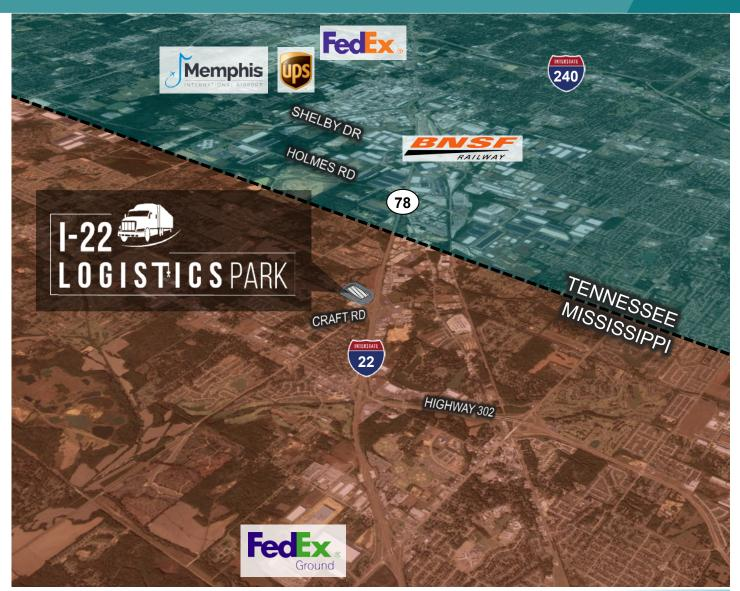


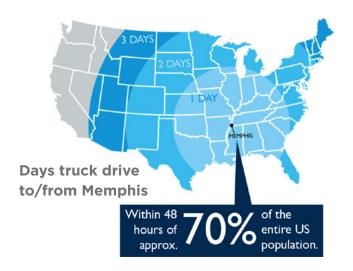


INDUSTRIAL SPACE AVAILABLE

I-22 Logistics Park

8331 Frontage Road - B300 Olive Branch, MS 38654





PROXIMITY TO









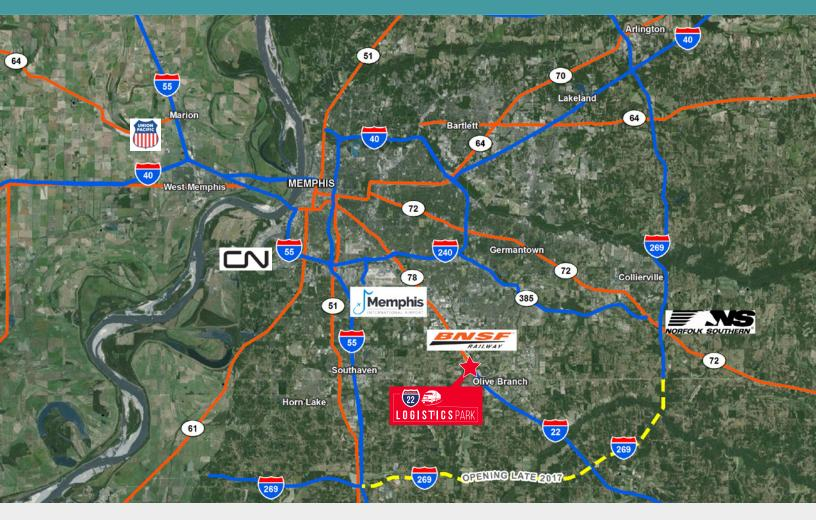












DISTANCES:



9 Miles | 20 Minutes



14 Miles | 25 Minutes



4 Miles | 11 Minutes



16 Miles | 34 Minutes



12 Miles | 25 Minutes



19 Miles | 28 Minutes



17 Miles | 28 Minutes

WHY MEMPHIS?



5 CLASS 1 RAILROADS





2ND LARGEST CARGO AIRPORT



Patrick Walton, SIOR Principal 901 481 7270 patrick.walton@cbre.com

